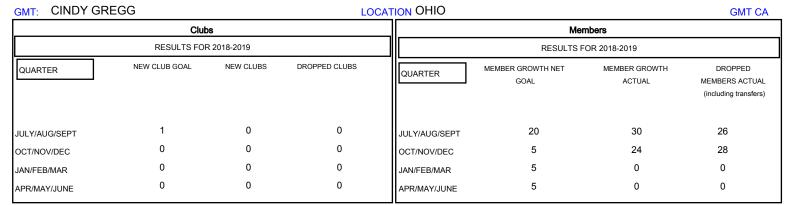
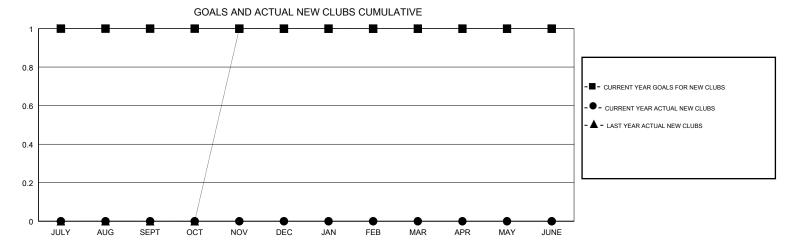


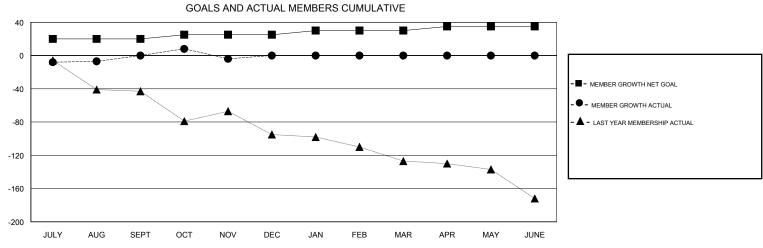
MONTHLY MEMBERSHIP PROGRESS REPORT

District 13 OH3

Results as of: 11/30/2018







DROPPED CLUBS: 0 DROPPED MEMBERS		21 CLUBS OF 56 ADDED 1 OR MORE NEW MEMBERS	GENDER DISTRIBUTION MALE 1,043 (68.53%) FEMALE 479 (31.47%) Women Percentage Fiscal Year Goal: 40%	
DECEASED	11	CLICK HERE FOR CUMULATIVE MEMBERSHIP DATA	TOTAL FAMILY UNIT MEMBERS	285
CLUB CANCELLED	0		1	148
OTHER	43		FAMILY MEMBERS PAYING HALF DUES	140
TOTAL	54		1	